

SOD-523 Plastic-Encapsulate Diode

Features

- Small Surface Mounting Type
- Low Reverse Leakage Current
- High reliability





Marking: D1 SOD-523

Mechanical Data

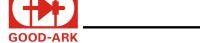
• SOD-523 Small Outline Plastic Package • Polarity: Color band denotes cathode end

• Epoxy UL: 94V-0

• Mounting Position: Any

Maximum Ratings & Thermal Characteristics (T _A =25°C unless otherwise noted)						
Parameters	Symbol	Value	Unit			
DC reverse voltage	V _R	40	V			
Mean rectifying current	Io	200	mA			
Peak forward surge current 8.3 ms single half sine-wave	I _{FSM}	1.0	Α			
Power Dissipation	P _D	150	mW			
Typical thermal resistance	$R_{\theta JA}$	667	°C/W			
Storage temperature range	T _{STG}	-55-+150	$^{\circ}\!\mathbb{C}$			
Junction temperature	TJ	125	$^{\circ}$			

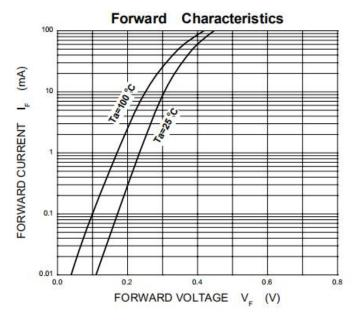
Electrical Characteristics (T _A =25°C unless otherwise noted)								
Domain atom	Symbols	Test Condition	Limits					
Parameter			Min	Тур	Max	Unit		
Maximum reverse current	lR	VR=10V			1			
		VR=40V			10	uA		
Maximum forward voltage	VF	IF=10mA			0.39	V		
		IF=100mA			0.55			

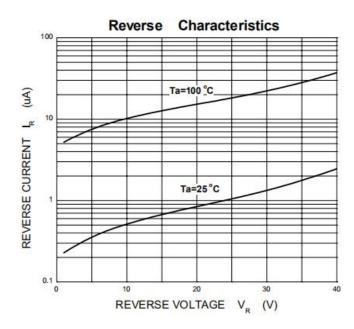


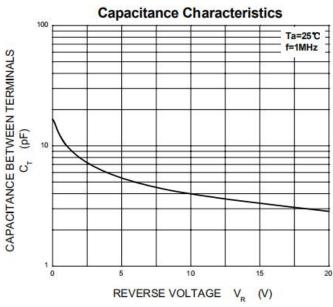
GOOD-ARK Electronics

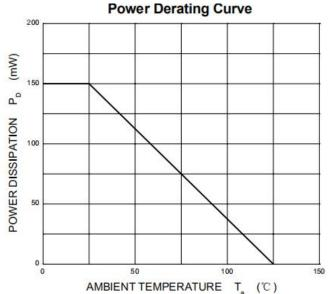
Ratings and Characteristics Curves

(TA = 25°C unless otherwise noted)







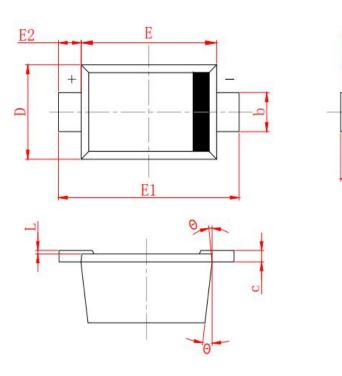


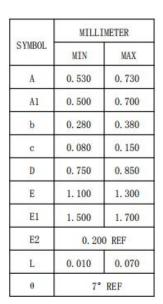




Package Outline Dimensions

millimeters

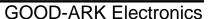




Revision History

Document Version	Date of release	Description of changes
Rev.A	2020.06.17	First issue

A1





Disclaimers

These materials are intended as a reference to assist our customers in the selection of the Suzhou Good-Ark product best suited to the customer's application; they do not convey any license under any intellectual property rights, or any other rights, belonging to Suzhou Good-Ark Electronics Co., Ltd.or a third party.

Suzhou Good-Ark Electronics Co., Ltd. assumes no responsibility for any damage, or infringement of any third-party's rights, originating in the use of any product data, diagrams, charts, programs, algorithms, or circuit application examples contained in these materials.

All information contained in these materials, including product data, diagrams, charts, programs and algorithms represents information on products at the time of publication of these materials, and are subject to change by Suzhou Good-Ark Electronics Co., Ltd. without notice due to product improvements or other reasons. It is therefore recommended that customers contact Suzhou Good-Ark Electronics Co., Ltd. or an authorized Suzhou Good-Ark Electronics Co., Ltd. for the latest product information before purchasing a product listed herein. The information described here may contain technical inaccuracies or typographical errors. Suzhou Good-Ark Electronics Co., Ltd. assumes no responsibility for any damage, liability, or other loss rising from these inaccuracies or errors. Please also pay attention to information published by Suzhou Good-Ark Electronics Co., Ltd. by various means, including our website home page.

(http://www.goodark.com)

When using any or all of the information contained in these materials, including product data, diagrams, charts, programs, and algorithms, Please be sure to evaluate all information as a total system before making a final decision on the applicability of the information and products. Suzhou Good-Ark Electronics Co., Ltd. assumes no responsibility for any damage, liability or other loss resulting from the information contained herein.

The prior written approval of Suzhou Good-Ark Electronics Co., Ltd. is necessary to reprint or reproduce in whole or in part these materials.

Please contact Suzhou Good-Ark Electronics Co., Ltd. or an authorized distributor for further details on these materials or the products contained herein.