



ESD Protection Diode

Features

- 520W peak pulse power (tp= 8/20 µs)
- SOD-323 package
- Fast response time,typically < 1 ns
- Excellent clamping voltage
- Low leakage current
- IEC 61000-4-2 \pm 30kV (Air) ESD protection
- IEC 61000-4-2 \pm 30kV (Contact) ESD protection
- IEC 61000-4-4 40A (5/50ns) EFT protection
- RoHS compliant



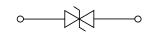


Marking: 03B

SOD-323



Schematic Diagram



Applications

- Laptop computers
- Cellular phones
- Digital cameras
- PDAs

Absolute Maximum Ratings (TA=25°C unless otherwise noted)				
Parameter	Symbol	Value	Unit	
Peak Pulse Power (TP=8/20µ S)	P _{pp}	520	W	
Peak Pulse Current (TP=8/20µS)	I _{pp}	40	Α	
Operating Temperature	TJ	-55-+125	$^{\circ}\!\mathbb{C}$	
Storage temperature	T _S	-65-+150	$^{\circ}$	

Electrical Characteristics (TA=25°C unless otherwise noted)						
Parameter	Symbol	Conditions	Min	Тур	Max	Unit
Reverse stand-off voltage	V _{RWM}				3.3	V
Reverse Breakdown Voltage	V_{BR}	I _T =1mA	4			٧
Reverse Leakage Current	IR	V _{RWM} =3.3V			1	μA
Clamping Voltage	V _C	_{IPP} =40A ,T _P =8/20μs			13	٧
Junction Capacitance	Сл	VR=0V,f=1MHz		90		pF





Ratings and Characteristics Curves

(TA = 25°C unless otherwise noted)

Fig.1 Peak Pulse Power vs Pulse Time

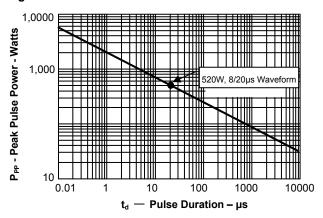


Fig.2 Pulse WaveForm-8/20µs

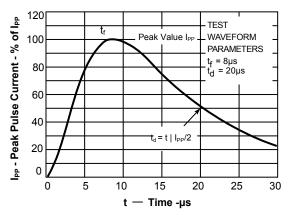


Fig.3 Power Derating Curve

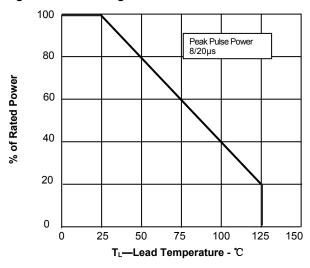
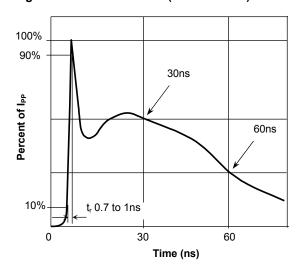


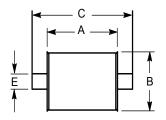
Fig.4 Pulse Waveform-ESD(IEC61000-4-2)

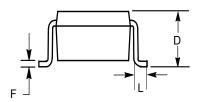


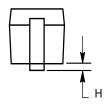


Package Outline Dimensions

millimeters







Dim	millmeters			
ווווע	min	max		
A	1.60	1.90		
В	1.15	1.45		
С	2.39	2.70		
D	0.80	1.10		
Е	0.25	0.40		
F	0.10	0.20		
Н		0.10		
L	0.20	-		

Revision History

Document Version	Date of release	Description of changes
Rev.A	2021.01.01	First issue





Disclaimers

These materials are intended as a reference to assist our customers in the selection of the Suzhou Good-Ark product best suited to the customer's application; they do not convey any license under any intellectual property rights, or any other rights, belonging to Suzhou Good-Ark Electronics Co., Ltd.or a third party.

Suzhou Good-Ark Electronics Co., Ltd. assumes no responsibility for any damage, or infringement of any third-party's rights, originating in the use of any product data, diagrams, charts, programs, algorithms, or circuit application examples contained in these materials.

All information contained in these materials, including product data, diagrams, charts, programs and algorithms represents information on products at the time of publication of these materials, and are subject to change by Suzhou Good-Ark Electronics Co., Ltd. without notice due to product improvements or other reasons. It is therefore recommended that customers contact Suzhou Good-Ark Electronics Co., Ltd. or an authorized Suzhou Good-Ark Electronics Co., Ltd. for the latest product information before purchasing a product listed herein. The information described here may contain technical inaccuracies or typographical errors. Suzhou Good-Ark Electronics Co., Ltd. assumes no responsibility for any damage, liability, or other loss rising from these inaccuracies or errors. Please also pay attention to information published by Suzhou Good-Ark Electronics Co., Ltd. by various means, including our website home page. (http://www.goodark.com)

When using any or all of the information contained in these materials, including product data, diagrams, charts, programs, and algorithms, Please be sure to evaluate all information as a total system before making a final decision on the applicability of the information and products. Suzhou Good-Ark Electronics Co., Ltd. assumes no responsibility for any damage, liability or other loss resulting from the information contained herein.

The prior written approval of Suzhou Good-Ark Electronics Co., Ltd. is necessary to reprint or reproduce in whole or in part these materials.

Please contact Suzhou Good-Ark Electronics Co., Ltd. or an authorized distributor for further details on these materials or the products contained herein.