

Ultra LOW Capacitance ESD TVS Array

Features

- 80Watts peak pulse power (tp = 8/20µs)
- SOT23-6 package
- Solid-state silicon-avalanche technology
- Low clamping voltage
- Low leakage current
- Ultra low capacitance (0.2pF typical I/O to I/O)
- ESD Protection for high-speed data lines to: IEC 61000-4-2 ±15KV contact ±15KV air IEC 61000-4-4 (EFT) 40A (5/50ns)
 IEC 61000-4-5 (Lightning) 6A (8/20μs)
- RoHS compliant





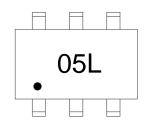
Marking: .05L

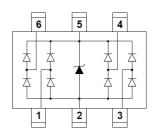
SOT23-6

Schematic Diagram

Applications

- USB 3.0, USB 2.0, MHL
- HDMI 2.0, Display Port 1.3, eSATA
- Unified Display Interface (UDI)
- Digital Visual Interface (DVI)
- High speed serial interfaces





Absolute Maximum Ratings (T _A =25℃, Unless otherwise specified.)				
Parameter	Symbol	Value	Unit	
Peak Pulse Power (T _P =8/20µS)	P _{PP}	80	W	
Peak Pulse Current (t₂ = 8/20µS)	I _{PP}	6	А	
Junction Temperature	Τ _J	-55 to +125	$^{\circ}$	
Storage temperature	T _{STG}	-55 to +150	${\mathbb C}$	

Electrical Characteristics (T _A =25°C, Unless otherwise specified.)						
Parameter	Symbol	Condition	Min	Тур	Max	Unit
Reverse stand-off Voltage	V_{RWM}				5	V
Reverse Breakdown Voltage	V_{BR}	I _T =1mA	6	6.8	8.5	V
Reverse Leakage Current	I _R	V _R =5V		0.01	1	μA
Clamping Voltage(SURGE)	V _C	I _{PP} =6A, T _P =8/20μS		14	16	V
Trigger Voltage(ESD)	V _T	V _{ESD} = +8kV		90		V
Clamping Voltage(ESD)	Vc	$V_{ESD} = +8kV$		15		V
Junction Capacitance	С	V _R =0V,f=1MHz, I/O to I/O	•	0.2	0.4	pF
Junction Capacitance	CJ	V _R =0V,f=1MHz, I/O to GND		0.4	0.8	pF



Ratings and Characteristics Curves

(TA = 25°C unless otherwise noted)

Fig.1 Peak Pulse Power Rating Curve

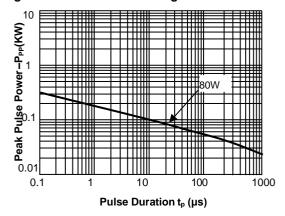


Fig.3 Pulse Waveform-8/20µs

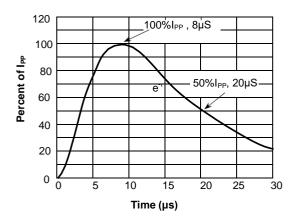


Fig.5 Eye Diagram - HDMI mask at 3.4Gbps per channel (with SESLC5VT236L-6U)

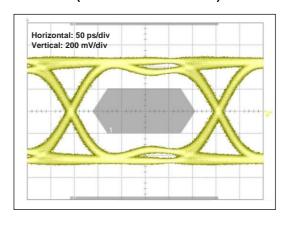


Fig.2 Pulse Derating Curve

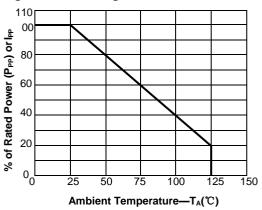


Fig.4 Pulse Waveform-ESD(IEC61000-4-2)

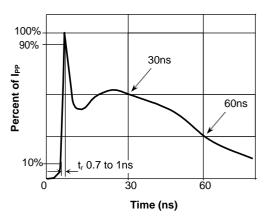
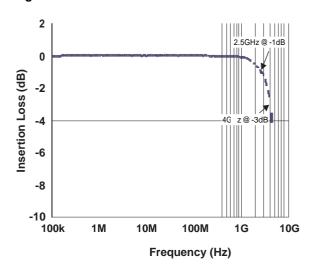


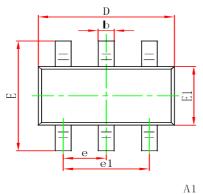
Fig.6 Insertion Loss S21 - I/O to GND

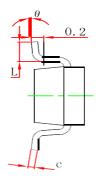


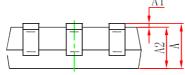
GOOD-ARK Electronics

Package Outline Dimensions

in inches (millimeters)

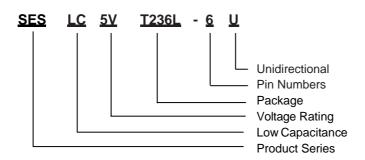






Cumala al	Dimensions in millimeters		Dimensions in inches		
Symbol	Min	Max	Min	Max	
Α	1.050	1.250	0.041	0.049	
A1	0.000	0.100	0.000	0.004	
A2	1.050	1.150	0.041	0.045	
b	0.300	0.500	0.012	0.020	
С	0.100	0.200	0.004	0.008	
D	2.820	3.020	0.111	0.119	
E1	1.500	1.700	0.059	0.067	
E	2.650	2.950	0.104	0.116	
е	0.950	(BSC)	0.037	7(BSC)	
e1	1.800	2.000	0.071	0.079	
L	0.300	0.600	0.012	0.024	
θ	0°	8°	0°	8°	

Part Number System



Revision History

Document Version	Date of release	Discroption of changes
Rev.A	2014.03.25	First issue

SESLC5VT236L-6U

GOOD-ARK Electronics

Disclaimers

These materials are intended as a reference to assist our customers in the selection of the Suzhou Good-Ark product best suited to the customer's application; they do not convey any license under any intellectual property rights, or any other rights, belonging to Suzhou Good-Ark Electronics Co., Ltd.or a third party.

Suzhou Good-Ark Electronics Co., Ltd. assumes no responsibility for any damage, or infringement of any thirdparty's rights, originating in the use of any product data, diagrams, charts, programs, algorithms, or circuit application examples contained in these materials.

All information contained in these materials, including product data, diagrams, charts, programs and algorithms represents information on products at the time of publication of these materials, and are subject to change by Suzhou Good-Ark Electronics Co., Ltd. without notice due to product improvements or other reasons. It is therefore recommended that customers contact Suzhou Good-Ark Electronics Co., Ltd. or an authorized Suzhou Good-Ark Electronics Co., Ltd. for the latest product information before purchasing a product listed herein. The information described here may contain technical inaccuracies or typographical errors. Suzhou Good-Ark Electronics Co., Ltd. assumes no responsibility for any damage, liability, or other loss rising from these inaccuracies or errors. Please also pay attention to information published by Suzhou Good-Ark Electronics Co., Ltd. by various means, including our website home page.

(http://www.goodark.com)

When using any or all of the information contained in these materials, including product data, diagrams, charts, programs, and algorithms, Please be sure to evaluate all information as a total system before making a final decision on the applicability of the information and products. Suzhou Good-Ark Electronics Co., Ltd. assumes no responsibility for any damage, liability or other loss resulting from the information contained herein.

The prior written approval of Suzhou Good-Ark Electronics Co., Ltd. is necessary to reprint or reproduce in whole or in part these materials.

Please contact Suzhou Good-Ark Electronics Co., Ltd. or an authorized distributor for further details on these materials or the products contained herein.