

SESUC3V3D0603PSN-2B

GOOD-ARK Electronics


Ultra Low Capacitance TVS Diode

Features

- 35Watts peak pulse power (tp = 8/20µs)
- DFN0603 package
- Snap-Back technology
- Low clamping voltage
- Low leakage current
- Ultra low capacitance (0.25pF typical)
- ESD Protection for high-speed data lines to:
- IEC 61000-4-2 ±10kV contact ±12kV air
- IEC 61000-4-4 (EFT) 40A (5/50ns)
- IEC 61000-4-5 (Lightning) 5A (8/20 µs)
- RoHS compliant

Applications

- USB 3.0, USB 2.0, MHL
- HDMI 2.0, Display Port 1.3, eSATA
- Unified Display Interface (UDI)
- Digital Visual Interface (DVI)
- 1G/2.5G/5G/10G Ethernet



Marking: C

DFN0603



Schematic Diagram



Absolute Maximum Ratings (T _A =25°C, Unless otherwise specified.)				
Parameter	Symbol	Value	Unit	
Peak Pulse Power (T _P =8/20µS)	P _{PP}	35	W	
Peak Pulse Current (tP = 8/20µS)	I _{PP}	5	A	
Junction Temperature	TJ	-55 to +125	°C	
Storage temperature	T _{STG}	-55 to +150	°C	

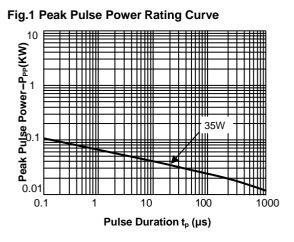
Electrical Characteristics (T _A =25°C, Unless otherwise specified.)						
Parameter	Symbol	Condition	Min	Тур	Max	Unit
Reverse stand-off Voltage	V _{RWM}				3.3	V
Reverse Breakdown Voltage	V_{BR}	I⊤=1mA	5	6.8	12	V
Reverse Leakage Current	I _R	V _R =3.3V		0.01	0.1	μA
Trigger Voltage	VT	I _{PP} =5Α ,T _P =8/20μS		9.0		V
Clamping Voltage	Vc	I _{PP} =5Α ,T _P =8/20μS		6.5		V
Clamping Voltage (TLP 8A)	Vc	IEC 61000-4-2 Level 2 (±4 kV Contact, ±4 kV Air)		4.5		V
Clamping Voltage (TLP 16A)	Vc	IEC 61000-4-2 Level 4 (±8 kV Contact, ±8 kV Air)		6.0		V
Dynamic Resistance	R _{dyn}	I _T =0~30A, t _p =TLP		0.25		Ω
Junction Capacitance	CJ	V _R =0V,f=1MHz		0.25	0.35	pF

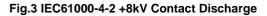


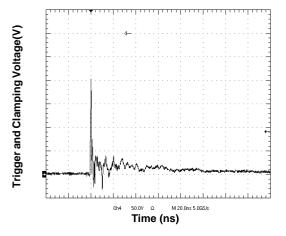
SESUC3V3D0603PSN-2B GOOD-ARK Electronics

Ratings and Characteristics Curves

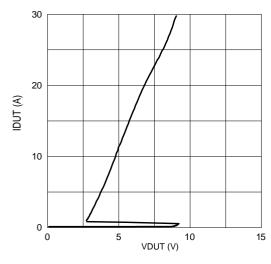
 $(TA = 25^{\circ}C \text{ unless otherwise noted})$











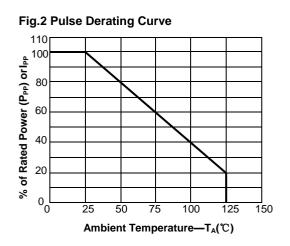


Fig.4 IEC61000-4-2 -8kV Contact Discharge

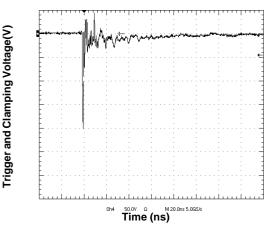
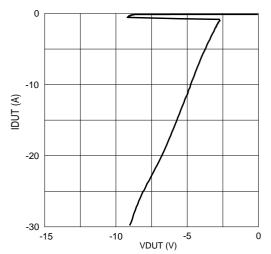


Fig.6 Transmission Line Pulse (tp=100ns)

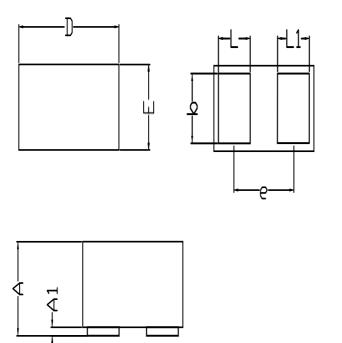




SESUC3V3D0603PSN-2B GOOD-ARK Electronics

Package Outline Dimensions

millimeters



Symbol	millimeters			
Symbol	Min	Nom	Max	
А	0.23	-	0.33	
A1	0.00	-	0.05	
D	0.55	0.60	0.65	
E	0.25	0.30	0.35	
b	0.215	0.245	0.275	
L	0.13	0.18	0.23	
L1	0.13	0.18	0.23	
е	0.355 BSC			

Revision History

Document Version	Date of release	Discroption of changes
Rev.A	2022.01.01	First issue



SESUC3V3D0603PSN-2B

GOOD-ARK Electronics

Disclaimers

These materials are intended as a reference to assist our customers in the selection of the Suzhou Good-Ark product best suited to the customer's application; they do not convey any license under any intellectual property rights, or any other rights, belonging to Suzhou Good-Ark Electronics Co., Ltd.or a third party.

Suzhou Good-Ark Electronics Co., Ltd. assumes no responsibility for any damage, or infringement of any thirdparty's rights, originating in the use of any product data, diagrams, charts, programs, algorithms, or circuit application examples contained in these materials.

All information contained in these materials, including product data, diagrams, charts, programs and algorithms represents information on products at the time of publication of these materials, and are subject to change by Suzhou Good-Ark Electronics Co., Ltd. without notice due to product improvements or other reasons. It is therefore recommended that customers contact Suzhou Good-Ark Electronics Co., Ltd. for the latest product information before purchasing a product listed herein. The information described here may contain technical inaccuracies or typographical errors. Suzhou Good-Ark Electronics Co., Ltd. assumes no responsibility for any damage, liability, or other loss rising from these inaccuracies or errors. Please also pay attention to information published by Suzhou Good-Ark Electronics Co., Ltd. by various means, including our website home page. (http://www.goodark.com)

When using any or all of the information contained in these materials, including product data, diagrams, charts, programs, and algorithms, Please be sure to evaluate all information as a total system before making a final decision on the applicability of the information and products. Suzhou Good-Ark Electronics Co., Ltd. assumes no responsibility for any damage, liability or other loss resulting from the information contained herein.

The prior written approval of Suzhou Good-Ark Electronics Co., Ltd. is necessary to reprint or reproduce in whole or in part these materials.

Please contact Suzhou Good-Ark Electronics Co., Ltd. or an authorized distributor for further details on these materials or the products contained herein.